

22-23 Climate Survey for Campus-based Staff

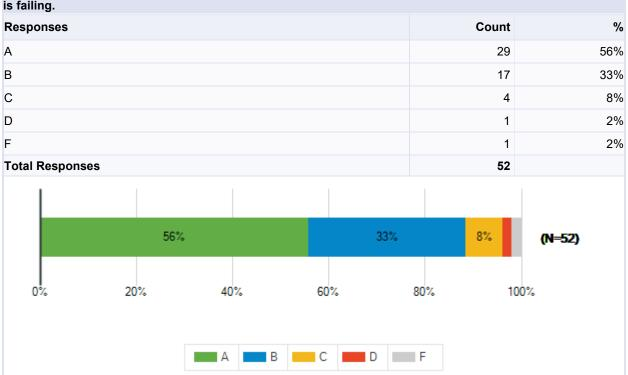
Survey Results

Williams Elementary

Lamar Consolidated ISD February 1 - 22, 2023



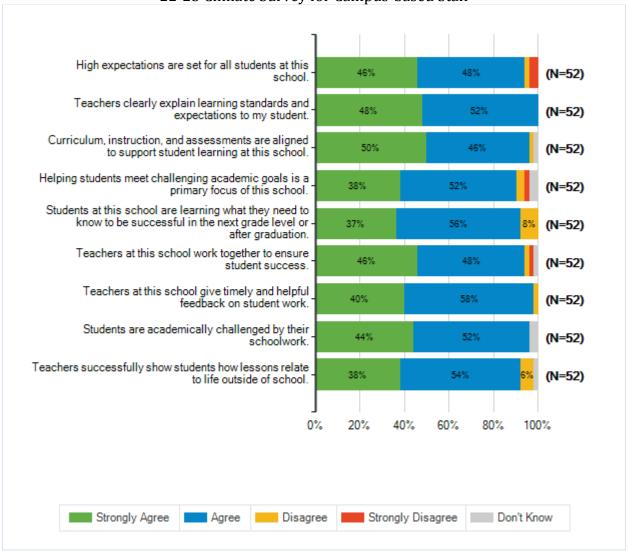
Students receive grades of A, B, C, D or F to report the quality of their work. What grade would you give the overall quality of the education at your school? On this scale, A represents outstanding, C is average and F is failing.



How strongly do you agree or disagree with each of the following statements?

Below are statements about the quality of education your students receive at this school. As you respond, please think about your experiences this school year.

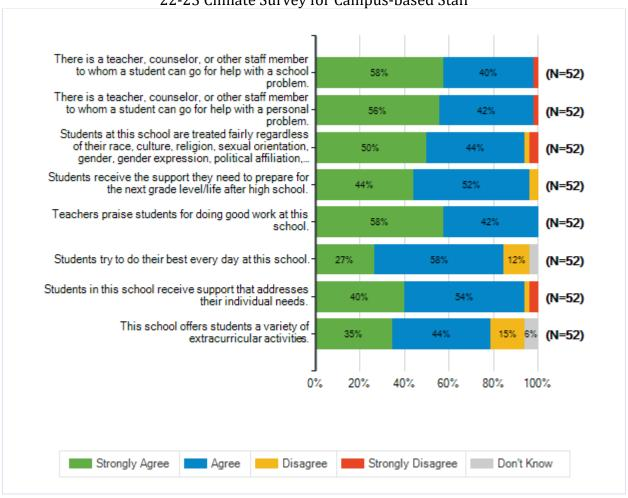
		Strongly Agree	Agree	Disagree	Strongly Disagree	Don't Know	Total Responses
	High expectations are set for	24	25	1	2	0	
(a)	all students at this school.	46%	48%	2%	4%	0%	52
	Teachers clearly explain	25	27	0	0	0	
(b)	learning standards and expectations to my student.	48%	52%	0%	0%	0%	52
	Curriculum, instruction, and assessments are aligned to	26	24	1	0	1	
(c)	support student learning at this school.	50%	46%	2%	0%	2%	52
	Helping students meet	20	27	2	1	2	
(d)	challenging academic goals is a primary focus of this school.	38%	52%	4%	2%	4%	52
	Students at this school are learning what they need to	19	29	4	0	0	
(e)	know to be successful in the next grade level or after graduation.	37%	56%	8%	0%	0%	52
	Teachers at this school work	24	25	1	1	1	
(f)	together to ensure student success.	46%	48%	2%	2%	2%	52
	Teachers at this school give	21	30	1	0	0	
(g)	timely and helpful feedback on student work.	40%	58%	2%	0%	0%	52
	Students are academically	23	27	0	0	2	
(h)	challenged by their schoolwork.	44%	52%	0%	0%	4%	52
	Teachers successfully show	20	28	3	0	1	
(i)	students how lessons relate to life outside of school.	38%	54%	6%	0%	2%	52



How strongly do you agree or disagree with each of the following statements?

Below are statements about the support students receive at school. As you respond, please think about your experiences this school year.

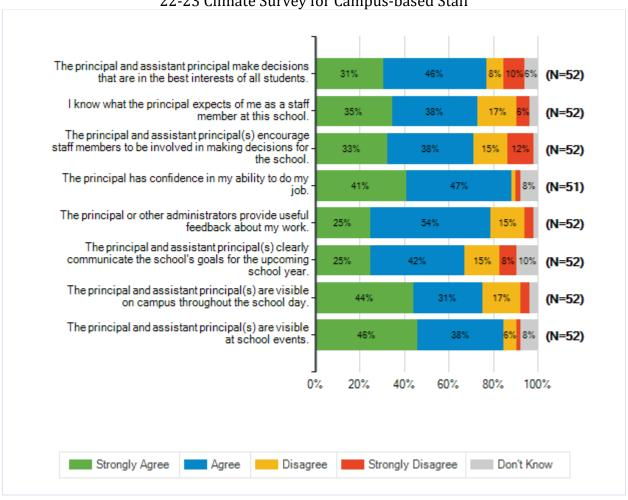
, .	ir experiences uns school ye						
		Strongly Agree	Agree	Disagree	Strongly Disagree	Don't Know	Total Responses
	There is a teacher, counselor, or other staff member to	30	21	0	1	0	
(a)	whom a student can go for help with a school problem.	58%	40%	0%	2%	0%	52
	There is a teacher, counselor, or other staff member to	29	22	0	1	0	
(b)	whom a student can go for help with a personal problem.	56%	42%	0%	2%	0%	52
	Students at this school are treated fairly regardless of their race, culture, religion,	26	23	1	2	0	
(c)	sexual orientation, gender, gender expression, political affiliation, physical appearance or ability.	50%	44%	2%	4%	0%	52
	Students receive the support they need to prepare for the	23	27	2	0	0	
(d)	next grade level/life after high school.	44%	52%	4%	0%	0%	52
	Teachers praise students for	30	22	0	0	0	
(e)	doing good work at this school.	58%	42%	0%	0%	0%	52
	Students try to do their best	14	30	6	0	2	
(f)	every day at this school.	27%	58%	12%	0%	4%	52
	Students in this school	21	28	1	2	0	
(g)	receive support that addresses their individual needs.	40%	54%	2%	4%	0%	52
	This school offers students a	18	23	8	0	3	
(h)	variety of extracurricular activities.	35%	44%	15%	0%	6%	52

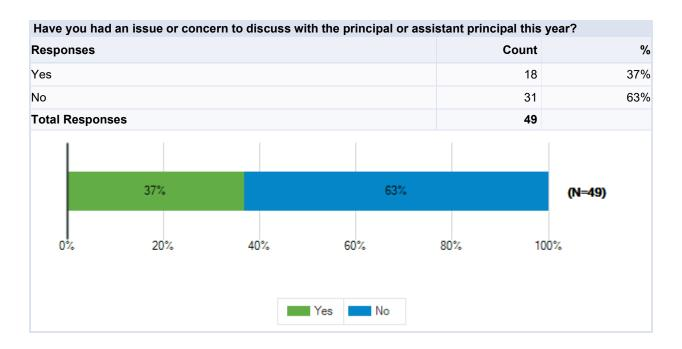


How strongly do you agree or disagree with each of the following statements?

Below are statements related to your school's leadership. As you respond, please think about your experiences this school year.

		Strongly Agree	Agree	Disagree	Strongly Disagree	Don't Know	Total Responses
	The principal and assistant principal make decisions that	16	24	4	5	3	
(a)		31%	46%	8%	10%	6%	52
	I know what the principal	18	20	9	3	2	
(b)	expects of me as a staff member at this school.	35%	38%	17%	6%	4%	52
, ,	The principal and assistant principal(s) encourage staff	17	20	8	6	1	
(c)	members to be involved in making decisions for the school.	33%	38%	15%	12%	2%	52
	The principal has confidence	21	24	1	1	4	
(d)	in my ability to do my job.	41%	47%	2%	2%	8%	51
	The principal or other	13	28	8	2	1	
(e)	administrators provide useful feedback about my work.	25%	54%	15%	4%	2%	52
	The principal and assistant principal(s) clearly	13	22	8	4	5	
(f)	communicate the school's goals for the upcoming school year.	25%	42%	15%	8%	10%	52
	The principal and assistant principal(s) are visible on	23	16	9	2	2	
(g)	campus throughout the school day.	44%	31%	17%	4%	4%	52
	The principal and assistant	24	20	3	1	4	
(h)	principal(s) are visible at school events.	46%	38%	6%	2%	8%	52

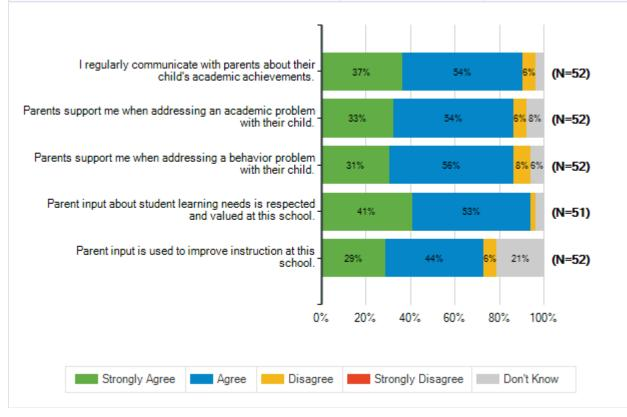




	bsp						
Wi	nen you have had an issue o	r concern to	o discuss wit	h a school ad	lministrator		
		Strongly Agree	Agree	Disagree	Strongly Disagree	Don't Know	Total Responses
	ha ar aha waa ayailahla ta	6	11	0	1	0	
a)	he or she was available to talk to you.	33%	61%	0%	6%	0%	18
	he or she was courteous	6	8	3	1	0	
b)	and listened to your concerns.	33%	44%	17%	6%	0%	18
	he or she responded to	6	8	2	2	0	
c)	your concerns in a professional manner.	33%	44%	11%	11%	0%	18
	hh h d	5	5	4	1	3	
d)	he or she resolved your concerns.	28%	28%	22%	6%	17%	18
	he or she w	as available t	o taik to you	33%	61%	6% (N=18)
	he or she w	as available t	o talk to you	33%	61%	6% (N=18)
	he or she was cour	teous and list	ened to your concerns.	33%	44%	17% 6% (N=18)
			- 1				
	he or she respon	ded to your c profession	oncerns in a onal manner.	33%	44%	11% 11% (N=18)
	he or sh	e resolved yo	ur concerns	28%	28% 22%	6% 17% (N=18)
			- 1				
			J				
			0%	s 20% 4	40% 60%	80% 100%	•
	Strongly Agree	Agree	Disagre		gly Disagree	Don't Know	

How strongly do you agree or disagree with each of the following statements? Below are statements related to family engagement. As you respond, please think about your experiences this school year.

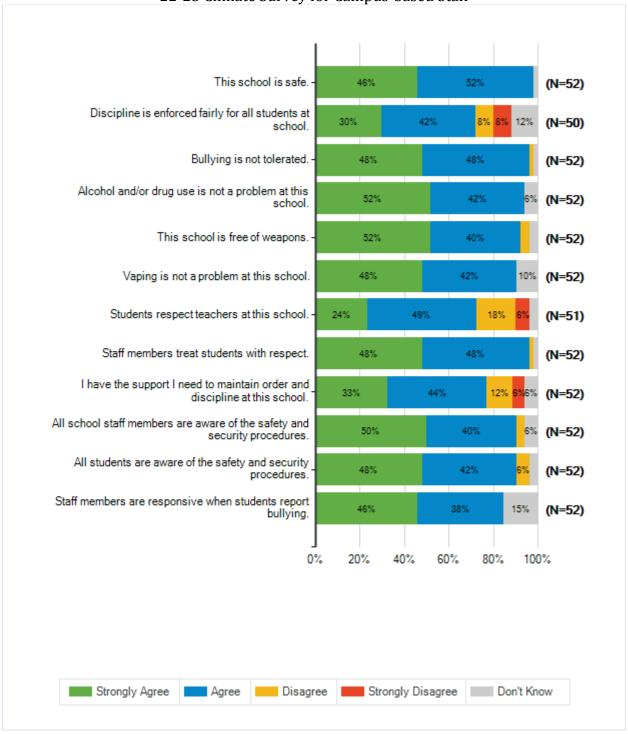
		Strongly Agree	Agree	Disagree	Strongly Disagree	Don't Know	Total Responses
	I regularly communicate with	19	28	3	0	2	
(a)	parents about their child's academic achievements.	37%	54%	6%	0%	4%	52
	Parents support me when	17	28	3	0	4	
(b)) addressing an academic problem with their child.	33%	54%	6%	0%	8%	52
	Parents support me when	16	29	4	0	3	
(c)	addressing a behavior problem with their child.	31%	56%	8%	0%	6%	52
	Parent input about student	21	27	1	0	2	
(d)	learning needs is respected and valued at this school.	41%	53%	2%	0%	4%	51
	Parent input is used to	15	23	3	0	11	
(e)	improve instruction at this school.	29%	44%	6%	0%	21%	52



How strongly do you agree or disagree with each of the following statements?

Below are statements related to safety and behavior. As you respond, please think about your experiences this school year.

		Strongly Agree	Agree	Disagree	Strongly Disagree	Don't Know	Total Responses
		24	27	0	0	1	
(a)	This school is safe.	46%	52%	0%	0%	2%	52
	Discipline is enforced fairly for	15	21	4	4	6	
(b)	all students at school.	30%	42%	8%	8%	12%	50
		25	25	1	0	1	
(c)	Bullying is not tolerated.	48%	48%	2%	0%	2%	52
	Alcohol and/or drug use is not	27	22	0	0	3	
(d)	Alcohol and/or drug use is not a problem at this school.	52%	42%	0%	0%	6%	52
	This school is free of	27	21	2	0	2	
(e)	weapons.	52%	40%	4%	0%	4%	52
	Vaping is not a problem at this school.	25	22	0	0	5	
(f)		48%	42%	0%	0%	10%	52
	Students respect teachers at	12	25	9	3	2	
(g)	this school.	24%	49%	18%	6%	4%	51
	Staff members treat students	25	25	1	0	1	
(h)	with respect.	48%	48%	2%	0%	2%	52
	I have the support I need to	17	23	6	3	3	
(i)	maintain order and discipline at this school.	33%	44%	12%	6%	6%	52
	All school staff members are	26	21	2	0	3	
(j)	aware of the safety and security procedures.	50%	40%	4%	0%	6%	52
	All students are aware of the	25	22	3	0	2	
(k)	safety and security procedures.	48%	42%	6%	0%	4%	52
	Staff members are	24	20	0	0	8	
(I)	responsive when students report bullying.	46%	38%	0%	0%	15%	52



How strongly do you agree or disagree with each of the following statements? Below are statements about how your school operates. As you respond, please think about your experiences this school year. **Strongly** Strongly Total Agree Disagree **Don't Know** Disagree **Agree** Responses 16 30 2 0 4 (a) My instructional materials are in good condition. 52 31% 4% 0% 8% 58% 3 2 I have the materials I need — 8 29 10 (b) such as textbooks, computers 52 and visual aids — to 15% 19% 6% 4% 56% effectively teach my classes. 19 28 3 1 0 (c) My school is kept clean. 51 37% 2% 0% 55% 6% This school is well-14 33 1 0 maintained, with working air (d) conditioning and heat, 52 63% 2% 0% 27% 8% adequate lighting, and wellkept grounds. My instructional materials are in good condition. -31% 58% (N=52)I have the materials I need - such as textbooks. computers and visual aids - to effectively teach my 56% (N=52)My school is kept clean. -(N=51)This school is well-maintained, with working air conditioning and heat, adequate lighting, and-27% 63% (N=52)well-kept grounds. 0% 20% 40% 60% 80% 100% Agree Strongly Agree Disagree Strongly Disagree Don't Know

How strongly do you agree or disagree with each of the following statements? Below are statements related to faculty relations and support. As you respond, please think about your experiences this school year. **Strongly** Strongly Total Agree Disagree **Don't Know** Disagree **Agree** Responses 23 20 6 0 3 Collaboration is encouraged (a) among teachers and staff at 52 44% 38% 12% 0% 6% this school. 7 2 I feel respected and 23 16 4 (b) supported by the principal 52 and other administrators at 44% 31% 13% 8% 4% this school. 22 24 4 0 2 I feel respected and (c) supported by other teachers 52 42% 4% 46% 8% 0% at this school. 21 20 2 7 (d) I enjoy working at this school. $\frac{}{41\%}$ 51 39% 2% 4% 14% Collaboration is encouraged among teachers and staff 44% (N=52)at this school. I feel respected and supported by the principal and 44% (N=52)other administrators at this school. I feel respected and supported by other teachers at 42% 46% (N=52)this school. I enjoy working at this school. 41% 39% (N=51)0% 20% 40% 60% 80% 100%

Strongly Agree

Agree

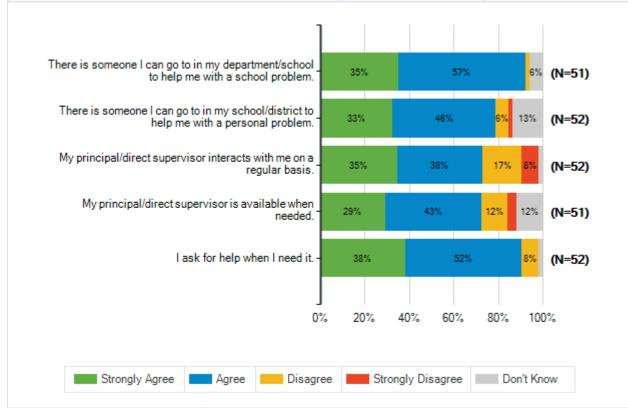
Disagree

Strongly Disagree

Don't Know

How strongly do you agree or disagree with each of the following statements? Below are additional statements about staff support. As you respond, please think about your experiences this school year.

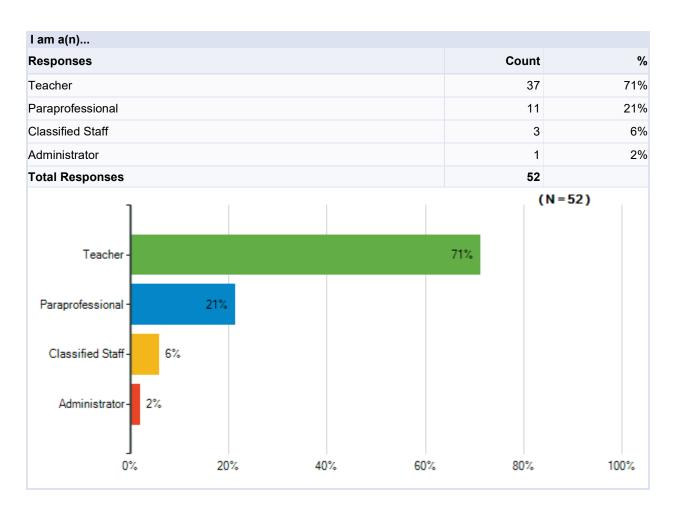
		Strongly Agree	Agree	Disagree	Strongly Disagree	Don't Know	Total Responses
	There is someone I can go to in my department/school to	18	29	1	0	3	
(a)	help me with a school problem.	35%	57%	2%	0%	6%	51
	There is someone I can go to	17	24	3	1	7	
(b)	in my school/district to help me with a personal problem.	33%	46%	6%	2%	13%	52
	My principal/direct supervisor	18	20	9	4	1	
(c)	interacts with me on a regular basis.	35%	38%	17%	8%	2%	52
	My principal/direct supervisor	15	22	6	2	6	
(d)	My principal/direct supervisor is available when needed.	29%	43%	12%	4%	12%	51
		20	27	4	0	1	
(e)	I ask for help when I need it.	38%	52%	8%	0%	2%	52



How strongly do you agree or disagree with each of the following statements? Below are additional statements about the professional development you have received throughout your time with Lamar CISD. **Strongly** Strongly Total **Agree** Disagree **Don't Know** Disagree **Agree** Responses 12 33 3 3 0 LCISD offers quality (a) professional development 51 24% 65% 6% 0% 6% opportunities. I have been provided with professional development 15 29 4 0 2 (b) opportunities and/or training to meet the current 50 30% 8% 0% 4% 58% requirements and expectations of my job. 0 14 28 6 4 I feel prepared to meet the 52 needs of my students. 12% 27% 54% 0% 8% 2 10 31 3 I am provided resources to (d) meet the needs of my 52 19% 60% 4% 6% 12% students. LCISD offers quality professional development 24% 65% (N=51)opportunities. I have been provided with professional development opportunities and/or training to meet the current -30% 58% (N=50)requirements and expectations of my job. I feel prepared to meet the needs of my students. -27% 54% (N=52)I am provided resources to meet the needs of my 19% 60% (N=52)students. 0% 20% 40% 60% 80% 100% Strongly Agree Disagree Strongly Disagree Don't Know Agree

Overall Perceptions of Equity Thinking about Lamar CISD, how strongly do you agree or disagree with each of the following statements? Strongly Strongly **Total** Agree Disagree **Don't Know** Agree Disagree Responses 18 23 4 6 1 All students have equitable (a) access and opportunity to 52 35% 44% 8% 2% 12% succeed. 3 13 14 10 12 The district distributes (b) resources equitably to all 52 25% 27% 19% 6% 23% schools in the district. The district equitably 19 20 5 0 8 represents students and (c) families of diverse 52 37% 38% 10% 0% 15% backgrounds. 16 27 3 0 6 (d) The district treats students equitably. 52 31% 52% 6% 0% 12% 0 13 26 5 7 Curriculum materials are 51 culturally diverse. 25% 51% 10% 0% 14% All students have equitable access and opportunity to 35% (N=52)succeed. The district distributes resources equitably to all 25% 19% 23% (N=52)schools in the district. The district equitably represents students and 37% 38% 15% (N=52)families of diverse backgrounds. The district treats students equitably. -31% 52% (N=52)Curriculum materials are culturally diverse. -25% 51% (N=51)0% 20% 40% 60% 80% 100% Strongly Agree Agree Disagree Strongly Disagree Don't Know

Culture and Climate Thinking about your school, how strongly do you agree or disagree with each of the following statements? Strongly Strongly Total Agree Disagree **Don't Know** Agree Disagree Responses School leaders and staff at 26 21 3 1 1 (a) my student's school are welcoming to families of all 52 50% 40% 6% 2% 2% cultures. School leaders and staff at 22 3 0 26 1 my student's school are 52 welcoming to families of all 50% 42% 6% 0% 2% economic backgrounds. School leaders and staff at 26 22 3 0 1 my student's school are welcoming to families of all 52 50% 42% 6% 0% 2% races/ethnicities. School leaders and staff at 26 2 0 3 21 my student's school are welcoming to families of all 52 50% 40% 4% 0% 6% religions. School leaders and staff at 27 20 2 0 3 my student's school are (e) welcoming to families who 52 52% 38% 4% 0% 6% speak languages other than English. School leaders and staff at my student's school are 50% 40% welcoming to families of all cultures. School leaders and staff at my student's school are 50% 42% (N=52)welcoming to families of all economic backgrounds. School leaders and staff at my student's school are 50% (N=52)welcoming to families of all races/ethnicities. School leaders and staff at my student's school are 50% 40% (N=52)welcoming to families of all religions. School leaders and staff at my student's school are welcoming to families who speak languages other than -52% 38% (N=52)English. 0% 20% 40% 60% 80% 100% Strongly Agree Agree Disagree Strongly Disagree Don't Know

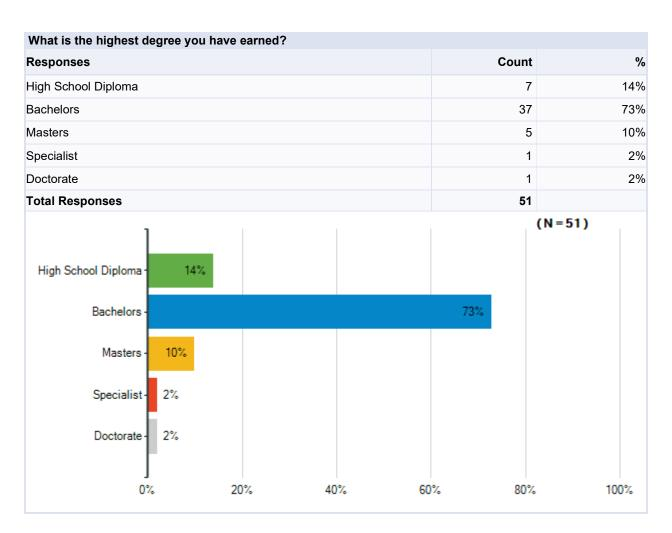


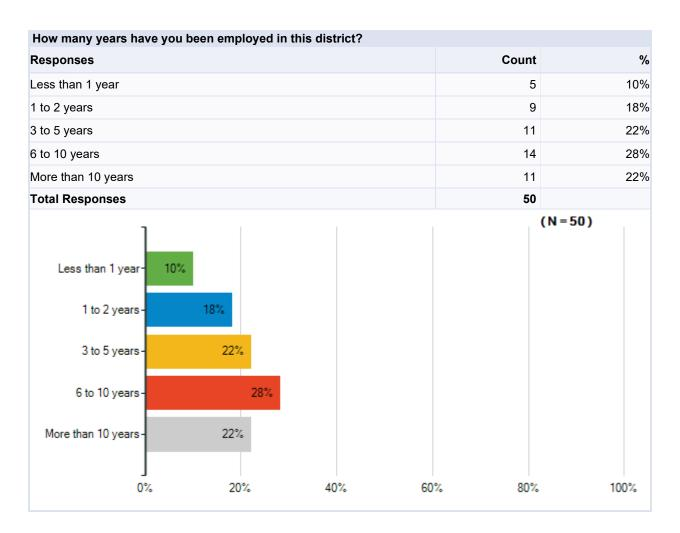
		Count	9
		5	189
		9	32%
		10	36%
		11	39%
		12	43%
		13	46%
			46%
			0%
			0%
			09
			09
			09
			0%
			0%
		73	
32%			-20)
	32% 36% 39% 43% 46%	32% 36% 39% 43% 46%	9 10 11 11 12 13 13 0 0 0 0 0 0 0 0 0 28 73 (N

Note: Multiple answers per participant possible. Percentages added may exceed 100 since a participant may select more than one answer for this question.

What subject areas do you teach?				
Responses			Count	9
Language Arts			16	50%
Mathematics			14	449
Science			15	479
Social Studies			15	479
Foreign Languages			C	09
Art, Music, Other Performing Arts			2	69
Special Education			5	169
English Language Learners			7	229
Physical Education			C	09
Career/Vocational			C	09
Not Applicable			4	139
Other (Please specify)			1	39
Total Unique Responses			32	2
Total Responses			79	
Language Arts - Mathematics - Science - Social Studies - Foreign Languages - 0% Art, Music, Other Performing Arts - Special Education - English Language Learners - Physical Education - Career/Vocational - Not Applicable - 13% Other (Please specify) - 3%	22%	50% 44% 47% 47%		(N=32)
0%	20%	40%	60% 80	0% 100%

Note: Multiple answers per participant possible. Percentages added may exceed 100 since a participant may select more than one answer for this question.





Responses		Count	%
Asian		0	0%
Native Hawaiian or Pacific Islander		0	0%
Black or African American		7	16%
Multi-Racial		4	9%
Hispanic or Latino		9	20%
White		25	56%
American Indian and Alaska Native		0	
Total Responses		45	(N=45)
Asian - Native Hawaiian or Pacific Islander - Black or African American- Multi-Racial- Hispanic or Latino-	0% 16% 9%		